

Our Mission is to serve as a collective voice for Hernando County residents working towards the health and wellness of community members, with a focus on youth substance abuse.

HCC serves as a convener of community sectors in Hernando County including youth, parents, schools, law enforcement, businesses, agencies, and organizations.







HCC Partners work together to develop and implement data driven plans of action that target the factors and conditions contributing to behavioral health issues.









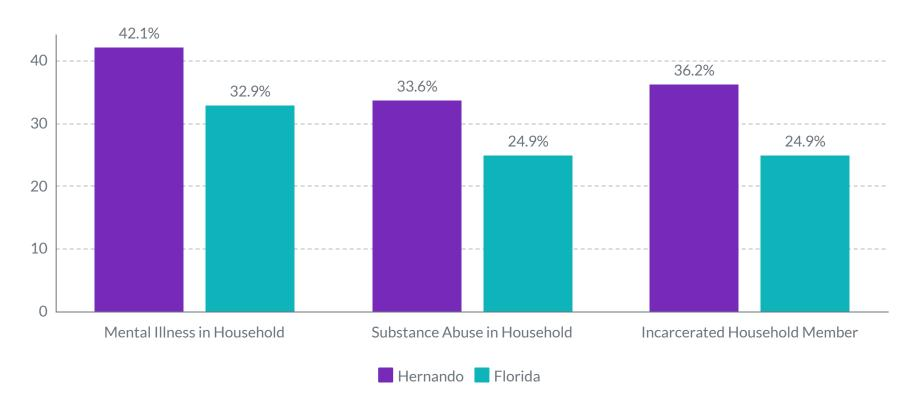


- 1. Increase Community Collaboration
- 2. Reduce and Prevent Youth Substance Use
- 3. Reduce and Prevent Substance-Related Problems

Substance misuse and abuse, poor emotional health, and mental illness take a toll on individuals and families. Coupled with social and cultural disparities, limited resources and opportunities, consequences such as family dysfunction, dropout, crime, violence, overdose, and even death can emerge, impacting the entire community.

In 2022, Hernando residents reported worse health outcomes than residents Statewide... We have higher rates of persons who report **poor or fair** health, more poor physical health days, and morepoor mental health days. We have less physicians, mental health providers, and dentists. We have higher rates of persons without insurance and children in poverty.

Hernando High School Students Report a High Rate of Adverse Childhood Experiences in (ACEs) Their Homes.



Source: 2022 Florida Youth Substance Abuse Survey

Youth

Substance Misuse

Hernando County Youth ages 10 - 17 = HCY Hernando County Middle School = HCMS Hernando County High School = HCHS

Past 30-Day Use

In 2022, 11.4% of HCY ages 10–17 reported alcohol use in the past 30-days. BELOW the Statewide rate of 11.8%.



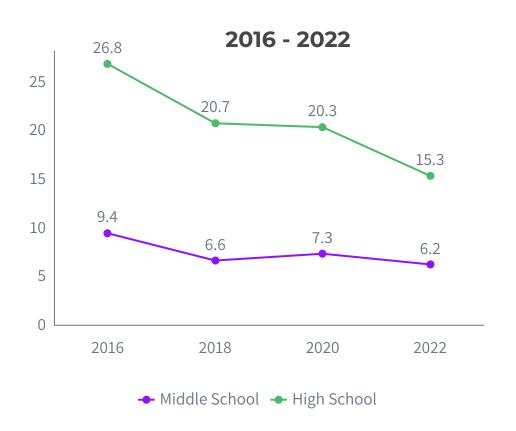
The Florida Youth Substance Abuse Survey shows HCY recent alcohol use is declining!

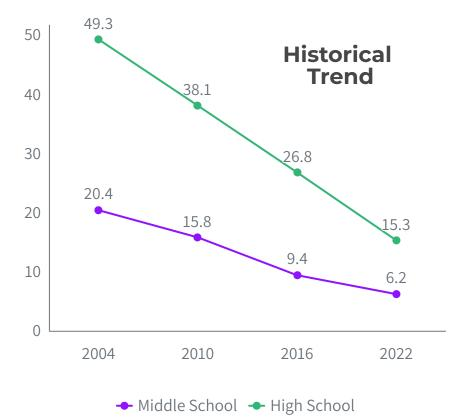
2016

19.5% 14.7% 14.6% 11.4%

2022

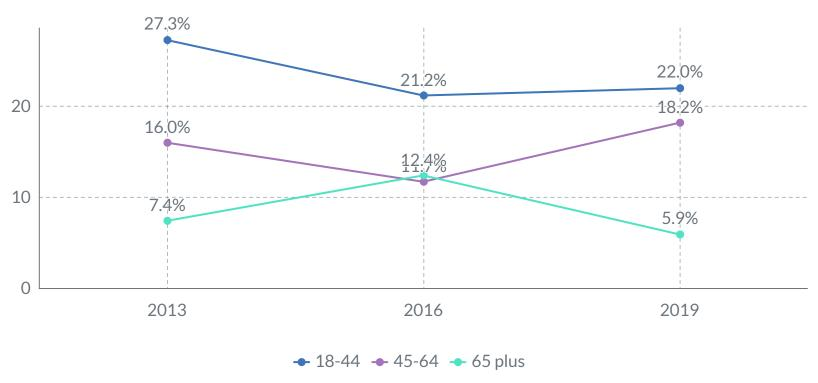
Percent of Hernando County Middle and High School Students who Report Past 30-Day Alcohol Use





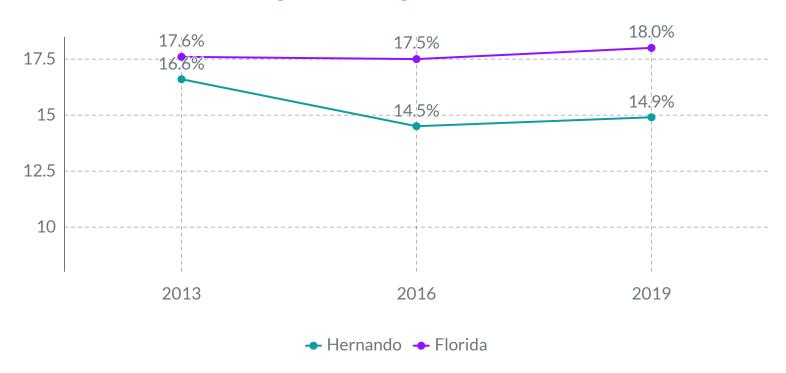
Source: 2022 Florida Youth Substance Abuse Survey

Hernando Adults who Report Heavy or Binge Drinking by Age Group, 2013 - 2019



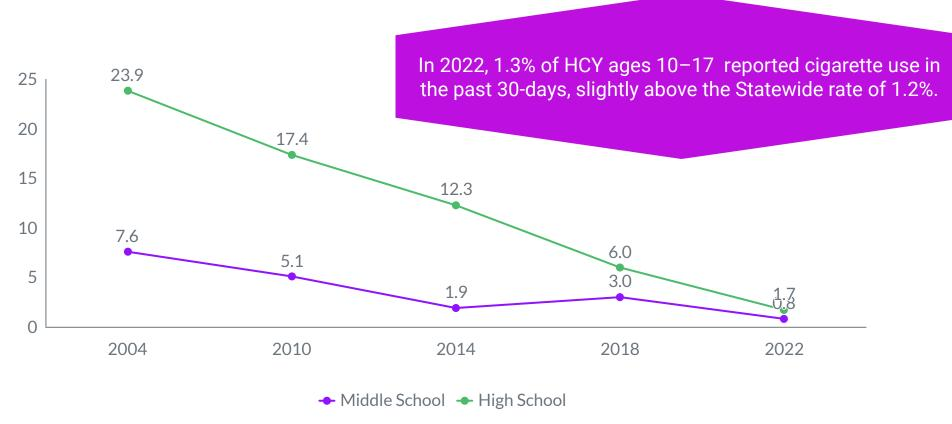
Source: Behavioral Risk Factor Surveillance System

Hernando Adults vs. Adults Statewide who Report Heavy or Binge Drinking, 2013 - 2019



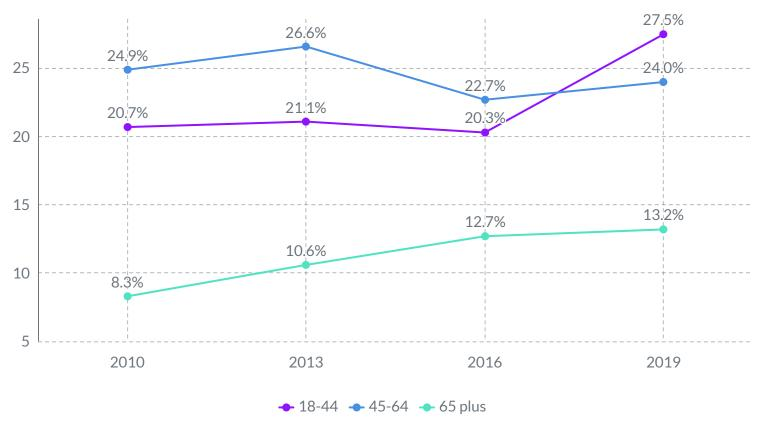
Source: Behavioral Risk Factor Surveillance System

TOBACCO Past 30-Day Use



Source: Florida Youth Substance Abuse Survey

Hernando Adults who Currently Smoke by Age Group, 2010 - 2019



Source: Behavioral Risk Factor Surveillance System

MARIJUANA Past 30-Day Use

In 2022, 8.4% of HCY ages 10-17 reported marijuana use in the past 30-days. Slightly above the Statewide rate of 8.3%.



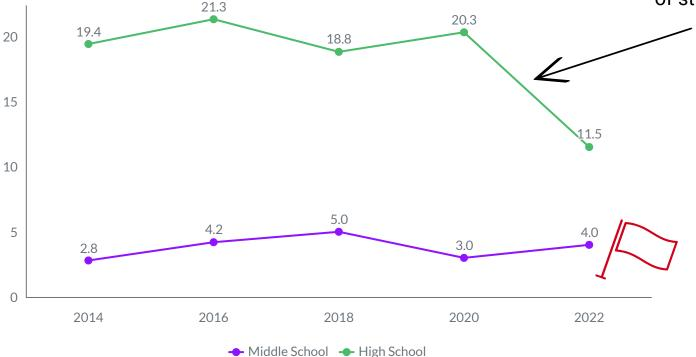
The Florida Youth Substance Abuse Survey shows HCY recent marijuana use is declining!

2016

14.1% 12.8% 12.9% 8.4%

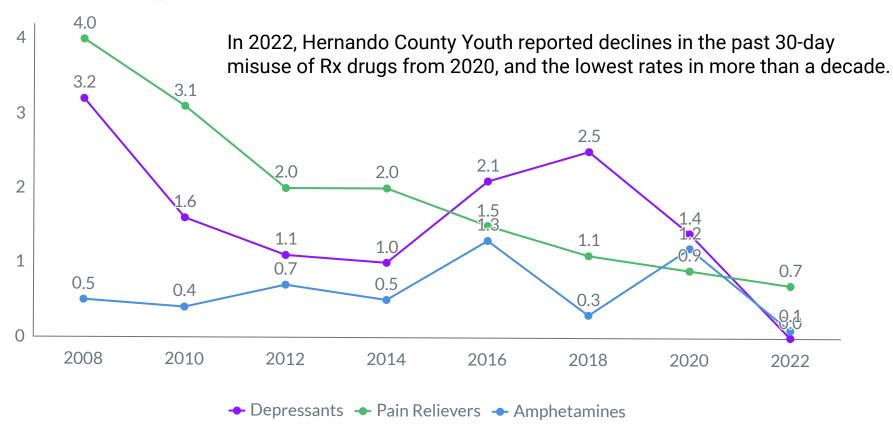
Percent of Hernando County Middle and High School Students who Report Past 30-Day Marijuana Use

In 2022, 43% less HCHS students reported recent marijuana use that in 2020, meaning nearly half of students reported use.



Source: Florida Youth Substance Abuse Survey

Prescription Medications Past 30-Day Use



Source: Florida Youth Substance Abuse Survey (Chart in percent)

Substance Misuse Threats Youth & Adult

Vaping Nicotine Past 30-Day Use



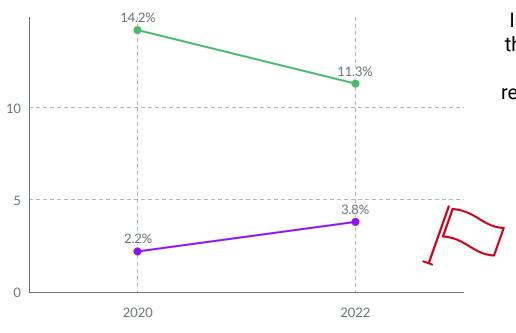
While the use of tobacco has been decreasing for years, the use of nicotine through electronic devices (vaping, ecigarettes) has been reported at alarming rates in recent years.

Note: The FYSAS began breaking out vaping data by substance in 2020.

Source: Florida Youth Substance Abuse Survey

Hernando MSHernando HS

Vaping Marijuana Past 30-Day Use



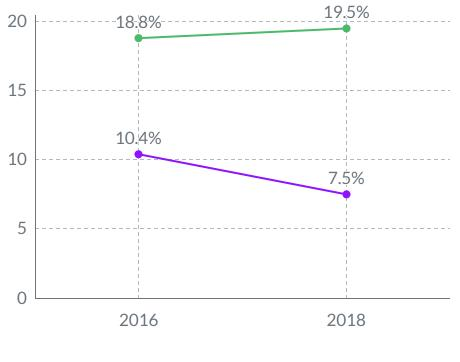
→ Hernando MS → Hernando HS

In 2020, the FYSAS began breaking out the use of vaporizers with marijuana oil. Both HCMS and HCMS students who report marijuana in the past 30-days also report they vaped marijuana.

While HCHS report decreases from 2020 to 2022 in vaping marijuana, HCMS use shows increased use.

Source: Florida Youth Substance Abuse Survey

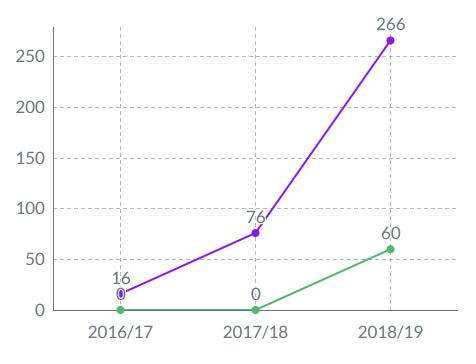
Vaporizer / E-cigarette Past 30-Day Use



The FYSAS began asking about the use of vaporizers in 2016, but was not broken out by substance.

→ Hernando MS → Hernando HS

Vaping Disciplines Reported by ESE Office



Historical Glance

In Hernando County Schools, referrals to the District's ESE office for vaping became prevalent for nicotine in the 2017/18 School Year and marijuana oil il 2018/19 School Year.

◆ Vape - Nicotine ◆ Vape - THC

Sentanyal

The CDC reported that 2020 showed the highest number of drug overdose deaths ever recorded - 93,000+.



In September 2021, the DEA issued a public safety alert about a sharp increase of fake prescription pills laced with fentanyl and methamphetamine.

Fentanyl is up to 100 times more potent than morphine. As little as 2 milligrams can be fatal.

Hernando County Opioid-Involved Overdoses - Non-Fatal



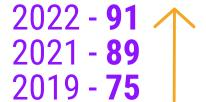


Emergency Department Visits

2022 - **218** 2021 - **188** 2020 - **143**



Hospitalizations



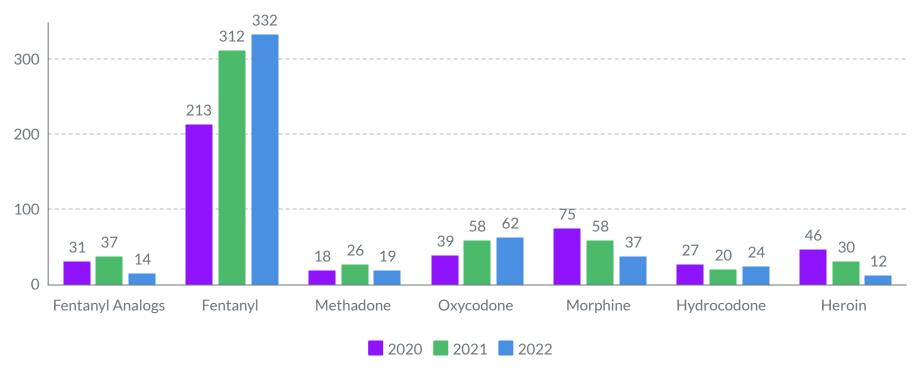


FloridaCHARTS; Florida Agency For Healthcare Administration, EMSTARS

District 5

All Ages

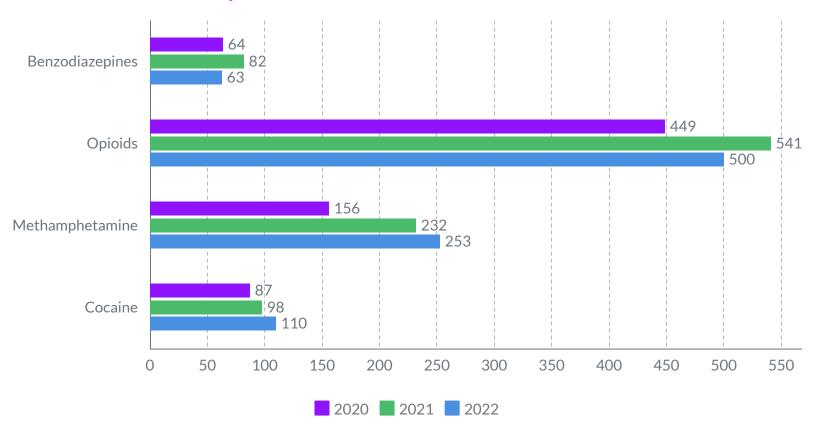
Opioid-Involved Overdose Deaths By Selected Drug



Opioids Identified in Toxicology Reports by Florida Medical Examiners

Florida District 5

Deaths Identified in Toxicology Reports With Selected Drugs (Cause or Present) at the Time of Death by Florida Medical Examiners



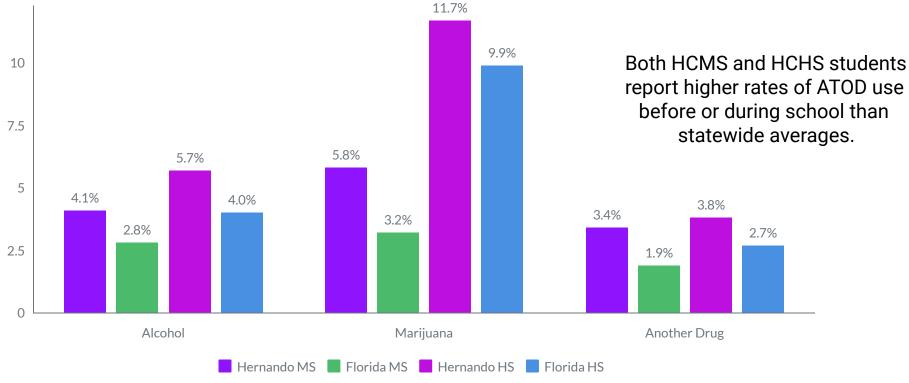
Youth

ATOD Behaviors, Attitudes, & Beliefs

Hernando County Youth ages 10 - 17 = HCY Hernando County Middle School = HCMS Hernando County High School = HCHS

Students who Reported Substance Misuse Before or During School in the **Past Year**, HC vs. FL, 2022

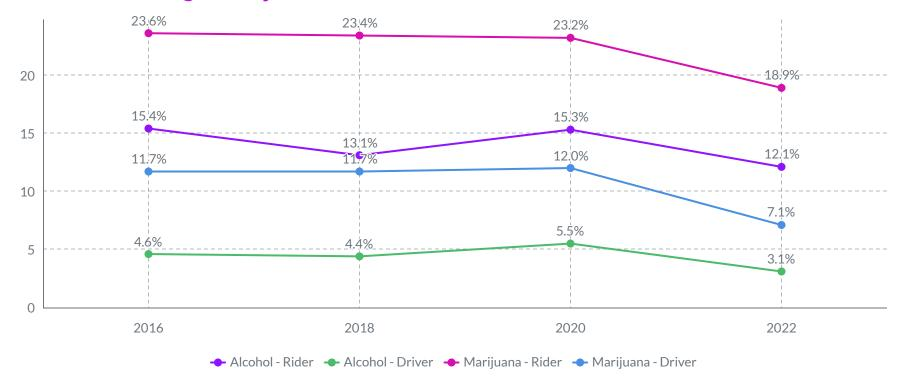




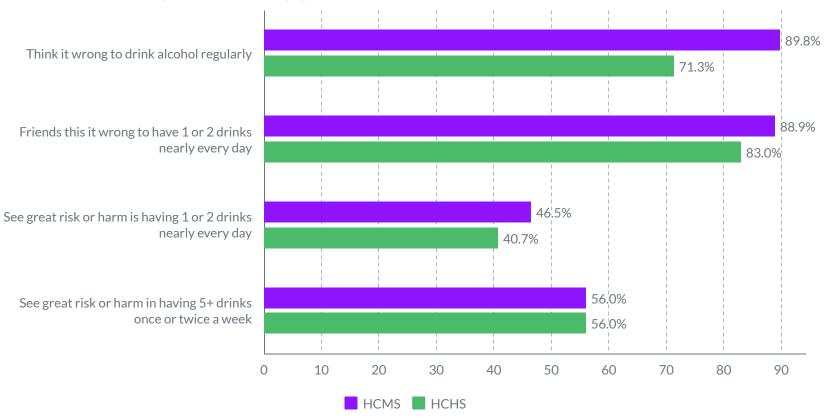
Source: Florida Youth Substance Abuse Survey

HCHS students who reported *riding in* a vehicle within the past 30 days driven by someone who had been drinking alcohol or using marijuana or *driving* a vehicle after drinking alcohol or using marijuana.





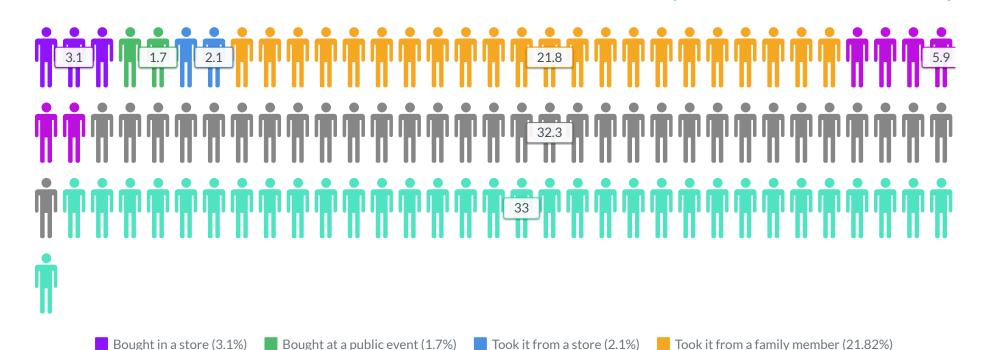
Hernando County Middle and High School Students who reported perceived risk of harm, personal disapproval, and peer disapproval of alcohol use, 2022



Source: 2022 Florida Youth Substance Abuse Survey

Usual Source of Alcohol Among HCHS students who Report Past 30-Day Use... Where are they getting alcohol?

How are they getting alcohol?



Someone bought it for me (5.91%) Someone gave it to me (32.33%) Some other way (33.03%)

Source: 2022 Florida Youth Substance Abuse Survey

Usual Location of Alcohol Use Among HCHS students who Report Past 30-Day Use...

Where are they drinking alcohol?





Another Person's Home



1% Restaurant, Bar, or Club









17%
Some other place

Compliance Rate Among Alcohol Vendors Checked by the Sheriff's Office

Timeframe	Total Checks	# Sold	# Did Not Sell	% Compliant
Sept 2021- Aug 2022	37	12	25	70.4%
Sept 2020- Aug 2021	33	11	22	63.0%



Compliance Rate By Retailer Type, Sept 2020 - Aug 2022

70.4% Liquor Store



63.9%

Gas Station/
Convenience Store



62.5%
Retail/Grocery
Store